

#### Datasheet

# Aircore EC Frame 18, 10 HP, 2400 RPM

#### Motor and drive all in one

Integrated variable frequency drive (VFD) facilitates variable speed applications, reducing overall energy usage.

#### Power more with less

50% lighter, 30% quieter and 10% more efficient than traditional AC induction motors.



## Powerful intelligence

- State-of-the-art VFD allows precise speed control, reduces energy usage, and operates at a frequency to minimize audible noise.
- I-con (motor control software) enables users to fine tune operational parameters to their specific applications.
- Maximum power density in a 50% smaller and lighter package.

## **Optimized efficiency**

- Meets highest efficiency standards at a wide range of load conditions.
- Increased operational efficiency by eliminating torque ripple, cogging, stator hysteresis and eddy current losses.
- Compact form factor reduces wiring and facilitates direct mounting to fan applications, increasing efficiency by 10-15%.

## Sustainable solution

- PCB stator uses 66% less copper and has proven to be 10x more reliable than traditional iron-core, copper-wound stators.
- Smaller and lighter housing reduces transportation emissions by 30%.
- Easy serviceability through our modular design enables the reuse and extended lifespan of components, keeping them out of the landfill.

# **Applications**




Commercial HVAC



**Pumps** 

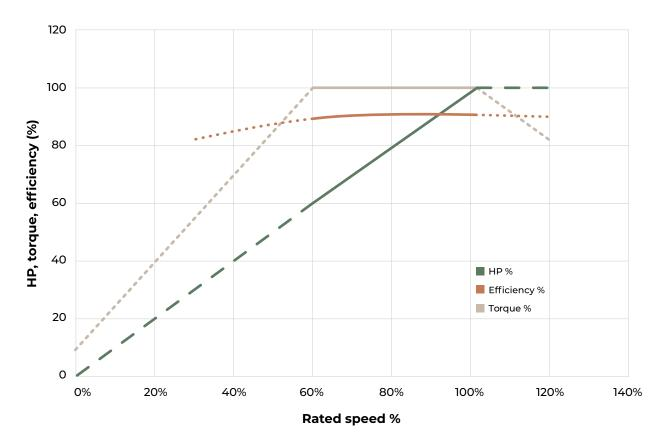


Material handling



Infinitum 20240116

#### **Performance**



Note: Infinitum does not recommend using the motor below 60% of rated speed except when coasting or ramping up. It is also essential to restrict power and FLA within the nameplate rating when operating the motor above 100% of its rated speed. To operate the motor outside the recommended operating range, please contact the factory and our Application Engineers will provide a customized solution.

Motor information	
Rated power	10.0 HP, 7.46 kW
Rated torque	22.1 lb-ft, 30.0 Nm
Rated speed	2400 RPM
Max speed	2880 RPM (see above)
Min speed	100 RPM (see above)
Weight (motor & drive)	96.1 lbs, 43.6 kg
Frame diameter	18.6", 47.2 cm
Length (motor & drive)	8.7", 22.1 cm
System efficiency	90.2%
Duty cycle	Continuous
Variable speed	Yes, integrated VFD
Service factor	1.0
Motor thermal protection	Electronically-protected L
Motor type	TEFC
Enclosure rating	IP54

Infinitum 20240116 2

Electrical	
Supply voltage	460 VAC ± 10%
Supply phase	3 Phase
Supply voltage frequency	60 Hz ± 5%
Voltage imbalance	± 3% Phase to phase voltage
Short circuit current rating (SCCR)	Input – 5 kA, 500 V maximum
Rated amps	12.0 A (460 VAC)
Motor insulation class	В

Mechanical	
Direction of rotation	CW/CCW
Motor frame material	Aluminum
Rotor inertia	0.49 kg/m^2
Bearing type – DE	Standard: steel, 6206 sealed, permanently lubricated Optional: hybrid ceramic (see catalog number)
Bearing type – NDE	Standard: steel, 6206 sealed, permanently lubricated Optional: hybrid ceramic (see catalog number)
Grease specification	Mobil polyrex EM
Regreasable	No
Grounding brushes	Included – DE
Shaft design	Keyed
Motor mounting position	Horizontal or vertical
Motor mounting type	C-face (182TC) and body mount

Ambient operating conditions				
Condition	Operation	Storage & transportation		
Altitude	0 to 3300 ft. (1,000 m) above sea level	NIA		
	9% power derate per 1,000 m up to 4,000 m	NA		
Ambient temperature	-13 to 104 °F (-25 to 40 °C)	-40 to 185 °F (-40 to 85 °C)		
	2% power derate per 1°C up to 50°C			
Relative humidity	95%, No condensation allowed	95%, No condensation allowed		
Contamination levels	No conductive dust allowed	No conductive dust allowed		









Infinitum 20240116

## **Control connections**

Refer to <u>IOM Manual</u> for more details.

Note: not all I/Os are supported in every motor. (See catalog number)

Description	Quantity	Туре
Analog input	1	Voltage signal – 0 to 10 VDC, RIN = 20 $k\Omega$
Software selectable for voltage or current input		Current signal – 0 to 20 mA, RIN = 500 $\Omega$
		Resolution - 0.1%
		Accuracy – ± 5%
Analog output (see above)	1	Voltage – 0 to 10 VDC with 10 mA maximum
Software selectable for voltage or current output		Current – 0 to 20 mA with load < 500 $\Omega$
Auxiliary voltage	1	24 VDC user supply with ± 5% with 1 A maximum
Digital input	4	24 VDC with internal or external supply
		Input impedance – 1 k $\Omega$
Digital output	2	Open drain output
		Maximum switching voltage 40 VDC
		Maximum switching current 350 mA
Relay output	1	Normally open (NO), normally closed (NC) contact arrangements
		Maximum switching voltage of 125 VAC / 30 VDC
		Maximum switching current of:
		NO – 10 A (VAC) / 5 A (VDC)
		NC – 3 A (VAC) / 3 A (VDC)
EIA-485 Interface for Modbus RTU	1	Shielded twisted pair cable with impedance of 120 $\Omega$
		Transfer rate of 19200 baud
		Half duplex Modbus communication protocol
Modbus TCP	1	Ethernet

# Certifications

Regulatory	
UL 1004-7	Standard for electronically protected motors
UL 1004-1	Rotating electrical machines – general requirements
CSA C22.2 No.77	Motors with inherent overheating protection
UL 61800-5-1	Standard for adjustable speed electrical power drive systems, Part 5-1: safety requirements & electrical, thermal & energy

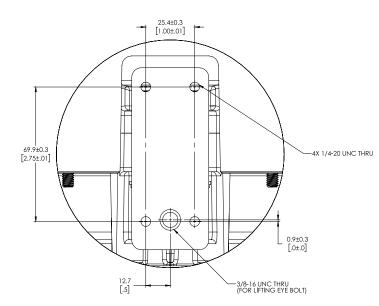


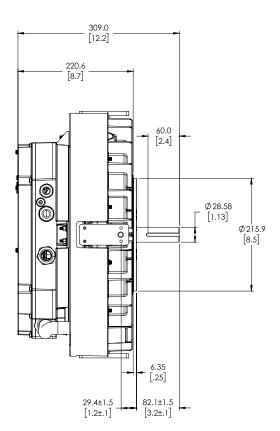
Infinitum 20240116 4

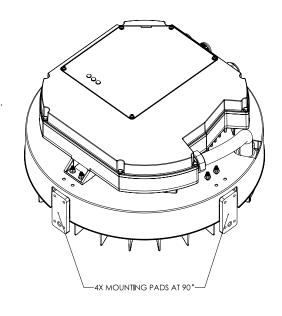
## **Mounting & dimensions**

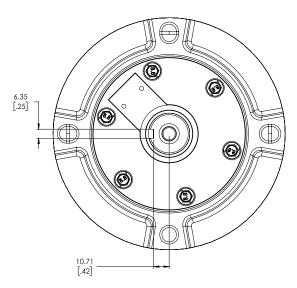
Below are the measurements needed for installation tasks.

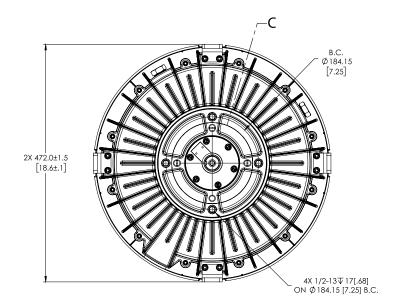
- · There are four mounting pad locations.
- Each pad is spaced 90° apart, containing 4 mounting holes and one lifting eye hole.
- $\cdot$  The DE face of the mounting block has threaded holes for four bolts (1/2"-13).
- $\cdot\,\,$  All bolt holes should be used for secure mounting of the motor to equipment.











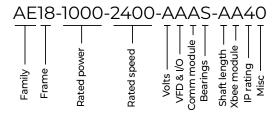
Infinitum 20240116 5

#### Catalog number decoder

Family	Frame	Rated power	Rated speed	Volts	VFD & I/O	Comm module	Bearings	Shaft length	Xbee module	IP rating	Misc
XX	XX	xxxx	xxxx	X	x	x	x	X	x	x	x
AE	18	1000	2400	A*: 460 V / 60 Hz	A*: Modbus, analog input	A*: none	S*: steel H: hybrid	A*: 3.3" B: 4.0"	A*: none	4*: IP54	0*: EPL

<sup>\*</sup>Standard

#### **Example catalog number**



#### **Example decoded**

AE18 = Aircore EC, 18 frame

1000 = 10 HP

2400 = 2400 RPM

 ${\sf AAAS = 460\,V/Modbus/Analog\,Input/No\,communication\,module/Steel\,bearings}$ 

AA40 = 3.3" shaft length / No IoT module / IP54 rating / Electronically Protected-L

## **Ordering information**

Catalog number	Description
	Aircore EC, frame 18, 10 HP, 2400 RPM, 460 V / 60 Hz, Modbus RTU, analog input,
AE18-1000-2400-AAAS-AA40	no comm module, steel bearing, standard shaft, no Xbee module, IP54,
	electronically protected for locked rotor
	Aircore EC, frame 18, 10 HP, 2400 RPM, 460 V / 60 Hz, Modbus RTU, analog input,
AE18-1000-2400-AAAH-AA40	no comm module, hybrid bearing, standard shaft, no Xbee module, IP54,
	electronically protected for locked rotor
	Aircore EC, frame 18, 10 HP, 2400 RPM, 460 V / 60 Hz, Modbus RTU, analog input,
AE18-1000-2400-AAAS-BA40	no comm module, steel bearing, custom shaft, no Xbee module, IP54,
	electronically protected for locked rotor
	Aircore EC, frame 18, 10 HP, 2400 RPM, 460 V / 60 Hz, Modbus RTU, analog input,
AE18-1000-2400-AAAH-BA40	no comm module, hybrid bearing, custom shaft, no Xbee module, IP54,
	electronically protected for locked rotor



#### Contact

info@goinfinitum.com goinfinitum.com support.goinfinitum.com